

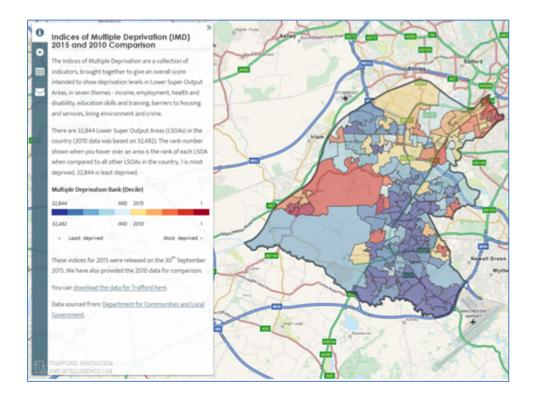
TRAFFORD COUNCIL

MAPPING SUMMARY

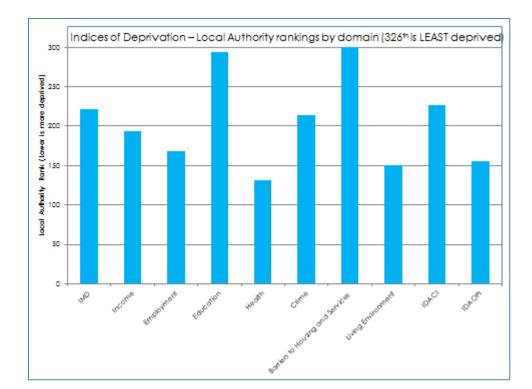
The Leisure Strategy is underpinned by an assessment of the existing and future position of supply of, and demand and need for leisure facilities in the borough. Sport England Planning models have been used and are shown in the Strategy document. The following represent key issues from a wider assessment.

1. DEMOGRAPHICS

Trafford borough comprises a range of communities and background. Relatively deprived areas exist in Old Trafford and Partington, but there are also pockets in the rest of the borough. The north west, centre and south of the borough are relatively affluent.

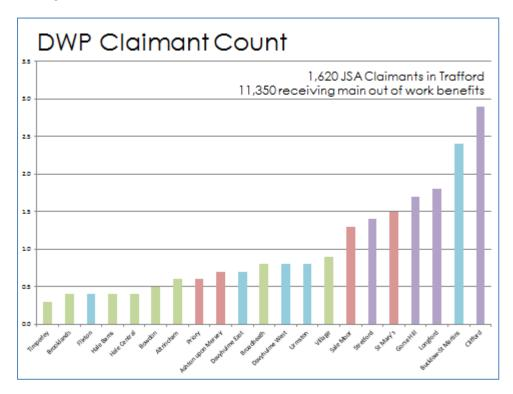


However in terms of the factors which make up assessments of deprivation, health represents a particularly entrenched issue, as shown by the diagrams below. By contrast, education and barriers to housing and services are not drivers of deprivation in Trafford. Home ownership figures also suggest a relatively economically stable position for the propulation.

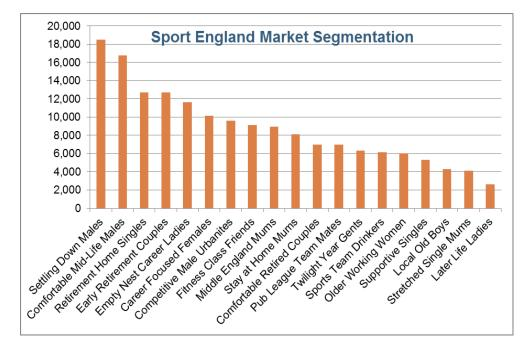




JSA claimant counts further illustrated the concentration of deprivation in Old Trafford and Partington areas.

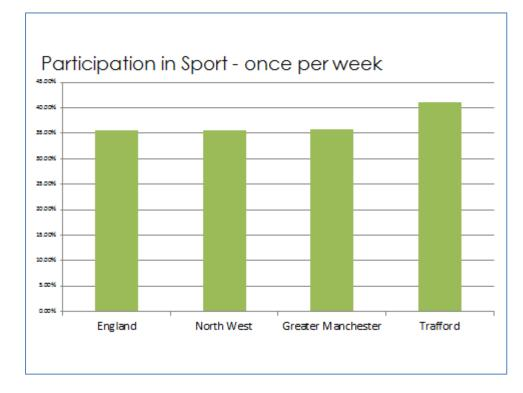


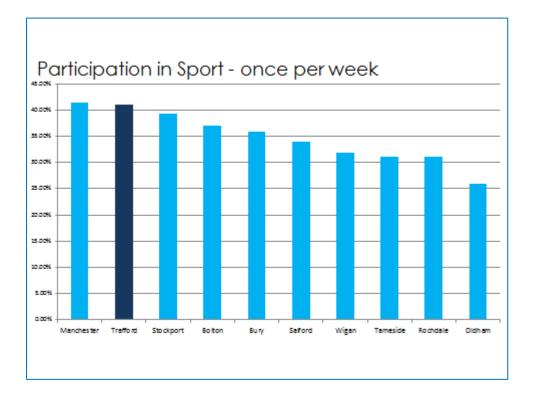
However an assessment of the overall borough population in terms of the leisure 'market' shows a significant preponderance of middle and upper-income segments of the population.

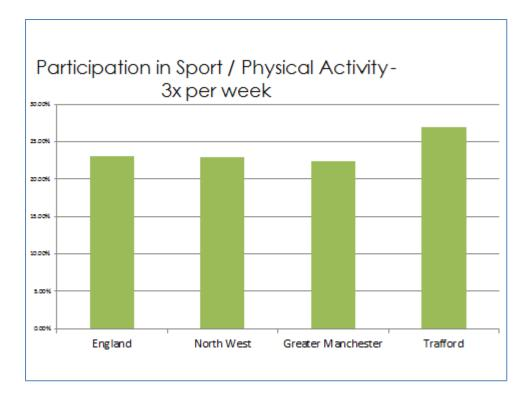


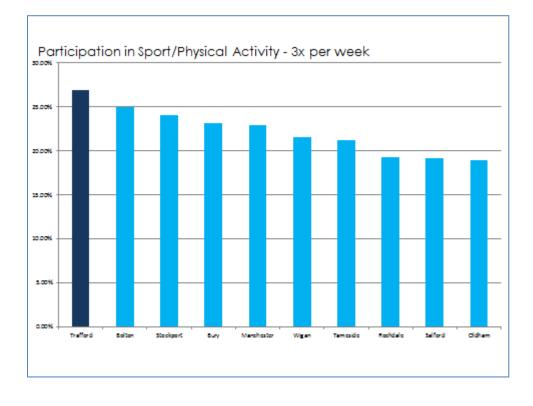
2. PARTICIPATION

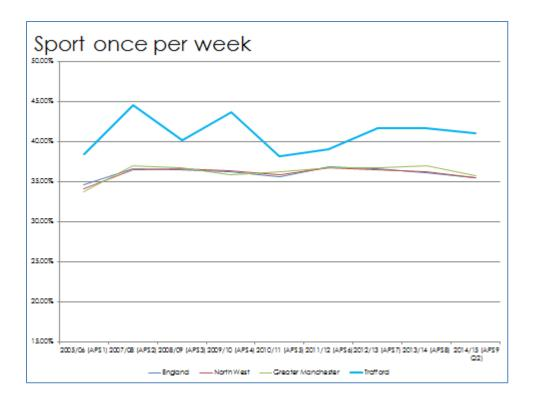
Trafford currently shows a greater then average (nationally and regionally) participation rate in terms of both sport and physical activity.

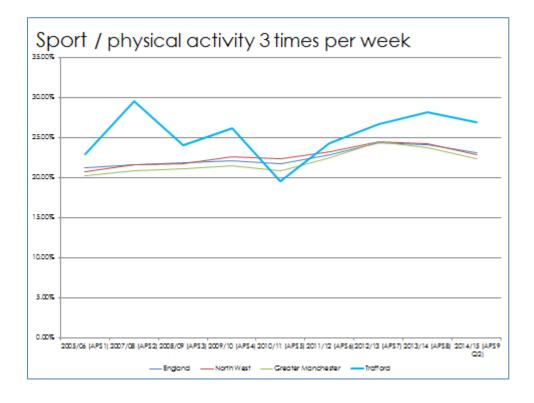


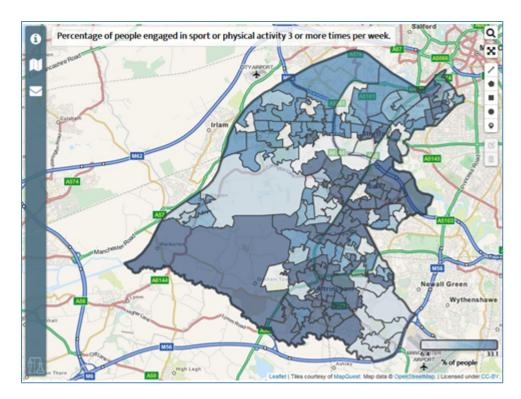








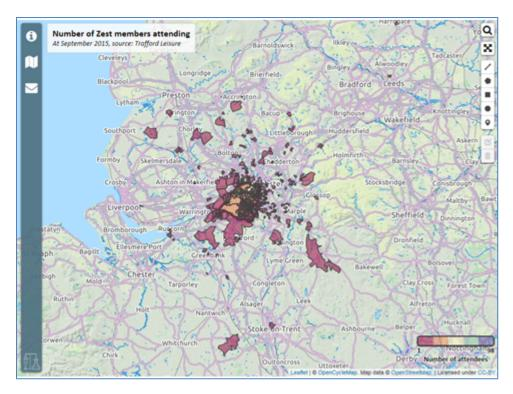





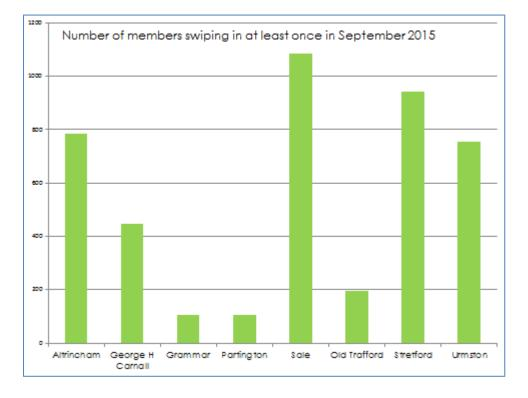
Again, those people who are actively engaged generally correlate with those areas of relative affluence. However, there are notable exceptions, in areas such as the extreme south east of the borough, where the older population is significant.

3. ATTENDANCE AT TRAFFORD LEISURE CENTRES

The spread of attendance at centres, while focused on Trafford residents, also illustrates the considerable business economy in the borough, which draws in workers (and leisure users) from across the North West.

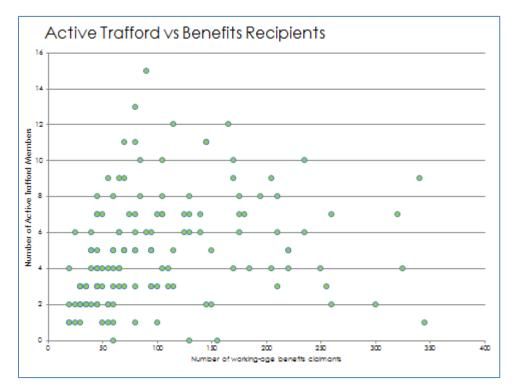






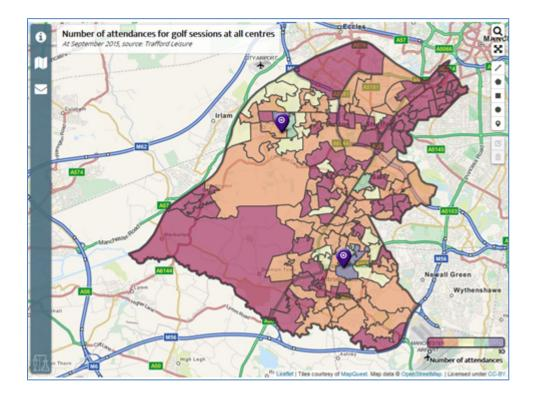
The relative usage of centres is illustrated by the diagram below. Partington centre remains underutilised in particular.

Active Trafford is the concessionary scheme for people on low incomes. It is noteworthy that its reach does not extend (as it perhaps should) to those areas of major deprivation. Cultural and practical issues (such as transport) are involved.





- 274 Trafford Residents
- 113 Non-Trafford Residents
- 203 at Altrincham | 184 at William Wroe



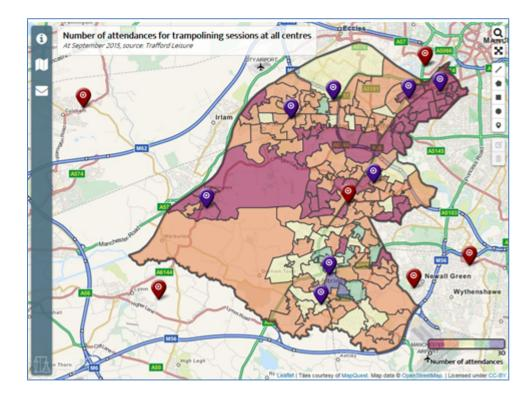
1,355 active gymnastics / trampolining members at September 2015

1,154 Trafford resident

201 non-Trafford resident

5 centres:

Altrincham – 772 George H Carnall - 362 Sale – 123 Stretford – 15 Urmston - 83



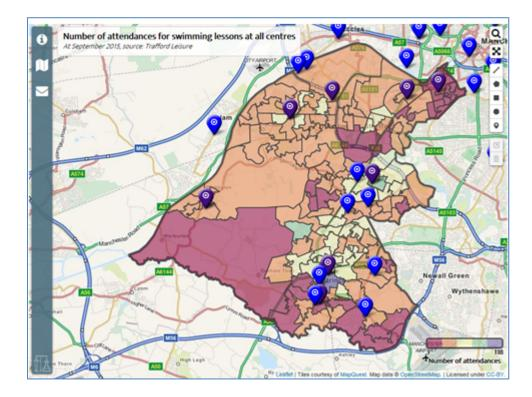
6,533 active swimming lesson members at September 2015

5,390 Trafford resident

1,143 non-Trafford resident

5 centres:

Altrincham – 1,985 Partington- 246 Sale – 1,821 Stretford – 1,126 Urmston – 1,354



4. LEISURE SUPPLY

The existing provision of leisure facilities – public, private and community managed across the borough and in neighbouring areas is shown in the following diagrams.



